
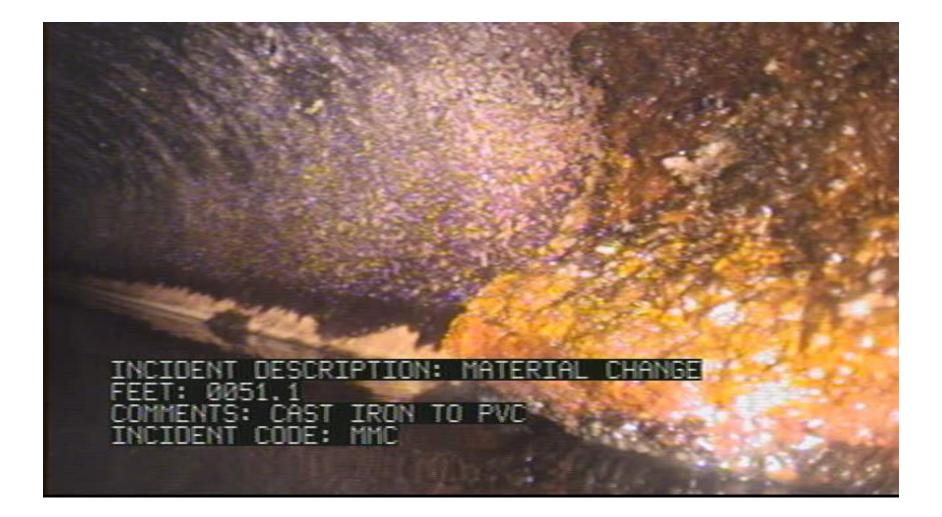

Transition CI to PVC




Close up CI to PVC




W019-W018 CI to PVC



PVC tie-in to WO 21 from Steakhouse



WO19 to WO20 Heavy Rust Encrustation



WO 20 to WO 19 Heavy Encrustation with flow channel

